

FiinPro User Guide

Rubber Stocks Investment Ideas from FiinPro Platform Data view

28/06/2019



#stockscreening #marketoverview





Content

- 1. Overview of Rubber market in H1/2019
- 2. Rubber Stocks in Vietnam Market
- 3. Smart Screening with FiinPro Platform



1. Overview of Rubber market in H1/2019

Rubber prices in the first half of 2019 rose sharply and reached the highest level of 240 JPY/kg as of June 19, 2019, up 37% from the beginning of the year.

Key reasons for rubber prices to rise:

- Crude oil price in the first 5 months of the year rose to 57.5 USD/barell (up 2.8% from that of Q4/2018). Speculators believe that when crude oil price rose will make syndicated rubber prices higher than natural rubber prices.
- Concerns over escalating US- China trade war which will impact on global economic growth and demand for commodities.
- Rubber output from key producers such as Malaysia, Indonesia, Thailand fall seasonally.

However, rubber prices won't have much momentum to rise in the long term due to

- Rubber is used mostly for producing car tyres, meanwhile the sales in key car producing markets such as China, US, England fall steadily.
- The over supply condition is still going on despite the fact that key producers cut their out put.



2. Rubber Stocks in Vietnam Market

Global rubber price rise has had strong impacts on Vietnam rubber industry. Vietnam Rubber industry index rose from 57.45 to 76.28 year to date, up 32.8%.

Vietnam rubber industry index versus Rubber price



Source: FiinPro Platform & Tradingeconomics



2. Rubber Stocks in Vietnam Market

The rise of 32.8% of Vietnam rubber industry index is much higher than the VNIndex growth of 6.5% in the same period.

Rubber industry Index versus VNIndex







2. Rubber Stocks in Vietnam Market

There are 19 companies listed on the stock market which their main business operation is cultivating, exploiting, processing rubber latex & Manufacturing and trading industrial rubber products, domestic rubber products mainly tires.

No	Ticker	Name	Exchange	Industrial sector (ICB) Level: 4	Industrial sector (ICB) Level: 5	
1	VKC	Vinh Khanh Cable Plastic	HNX	Tires L4	Tires L5	
2	CSM	The Southern Rubber Industry	HOSE	Tires L4	Tires L5	
3	DRC	Da Nang Rubber	HOSE	Tires L4	Tires L5	
4	SRC	Sao Vang Rubber	HOSE	Tires L4	Tires L5	
5	BRC	Ben Thanh Rubber	HOSE	Commodity Chemicals L4	Rubber L5	
6	DPR	Dong Phu Rubber	HOSE	Commodity Chemicals L4	Rubber L5	
7	HRC	Hoa Binh Rubber	HOSE	Commodity Chemicals L4	Rubber L5	
8	PHR	Phuoc Hoa rubber	HOSE	Commodity Chemicals L4	Rubber L5	
9	TNC	Thong Nhat Rubber	HOSE	Commodity Chemicals L4	Rubber L5	
10	TRC	Tay Ninh Rubber	HOSE	Commodity Chemicals L4	Rubber L5	
11	BRR	BaRia Rubber	UPCOM	Commodity Chemicals L4	Rubber L5	
12	DRI	DakLak Rubber Investment	UPCOM	Commodity Chemicals L4	Rubber L5	
13	GER	GERU STAR SPORT CO.	UPCOM	Commodity Chemicals L4	Rubber L5	
14	GVR	Viet Nam Rubber Group	UPCOM	Commodity Chemicals L4	Rubber L5	
15	IRC	Industrial Rubber	UPCOM	Commodity Chemicals L4	Rubber L5	
16	LNC	Le Ninh Quang Binh	UPCOM	Commodity Chemicals L4	Rubber L5	
17	RBC	Rubico	UPCOM	Commodity Chemicals L4	Rubber L5	
18	RTB	Tan Bien Rubber	UPCOM	Commodity Chemicals L4	Rubber L5	
19	SEP	SEPON GROUP	UPCOM	Commodity Chemicals L4	Rubber L5	



The function "Smart screening" in FiinPro Platform helps investors quickly screen and search for high potential companies.

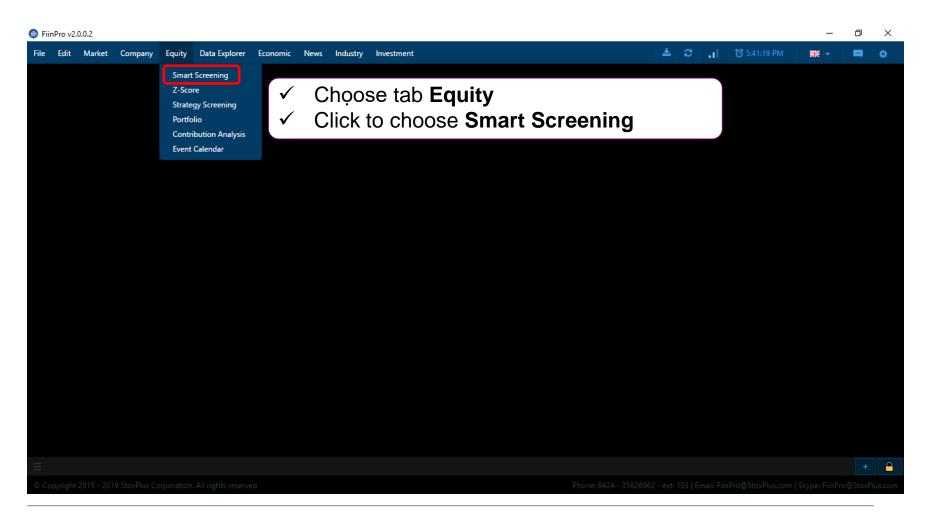
For example: if investors want to screen out rubber companies with the following criteria:

- * ROE, ROA are higher than the industry average
- ❖ PB, PE lower than the industry average

To screen, investors can do the following steps:

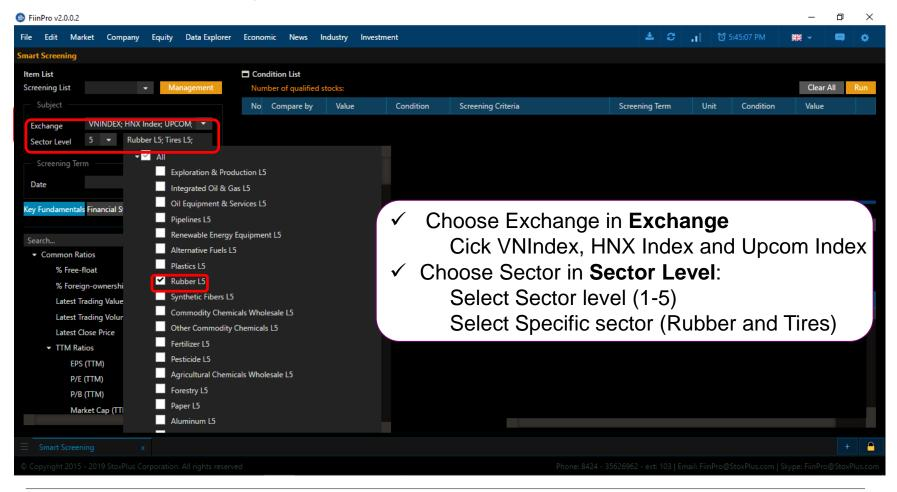


Step 1: Choose Smart screening tools





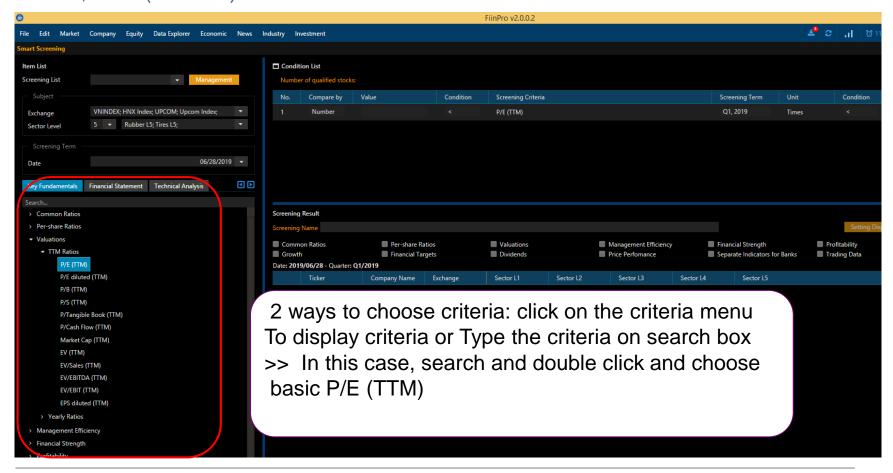
Step 2: Choose Exchange and Industry





Step 3: Choose screening criteria

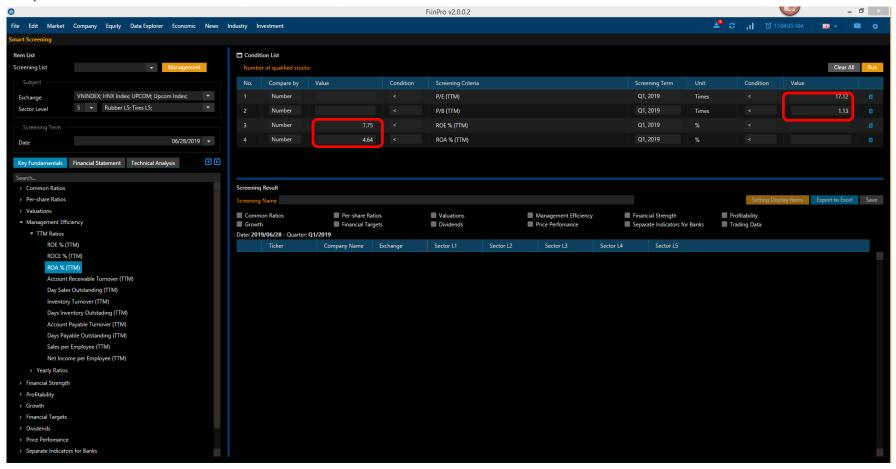
- ❖ PE, PB (TTM Q1)
- ❖ ROE, ROA (TTM Q1)





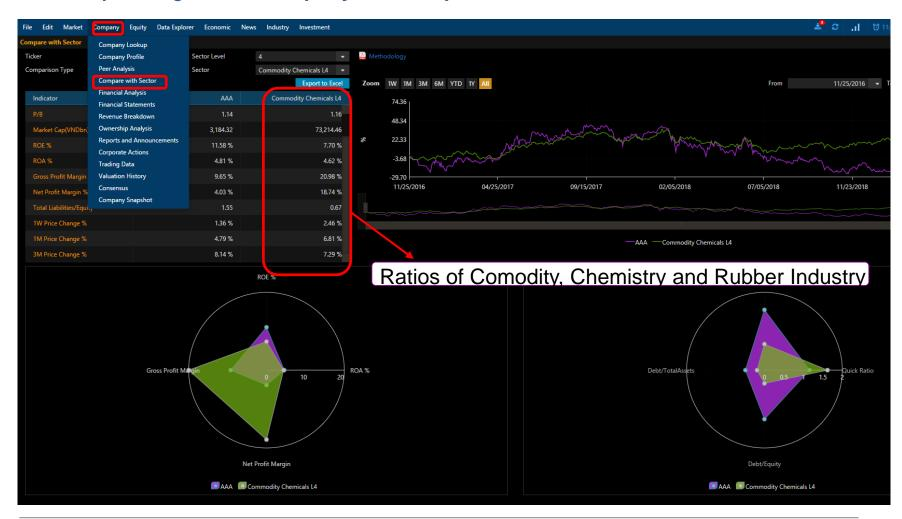
Step 4: Set conditions for screening criteria (compare with industry average)

Exp: Choose P/E <17.12, PB<1.13, ROA>4.64, ROE>7.75





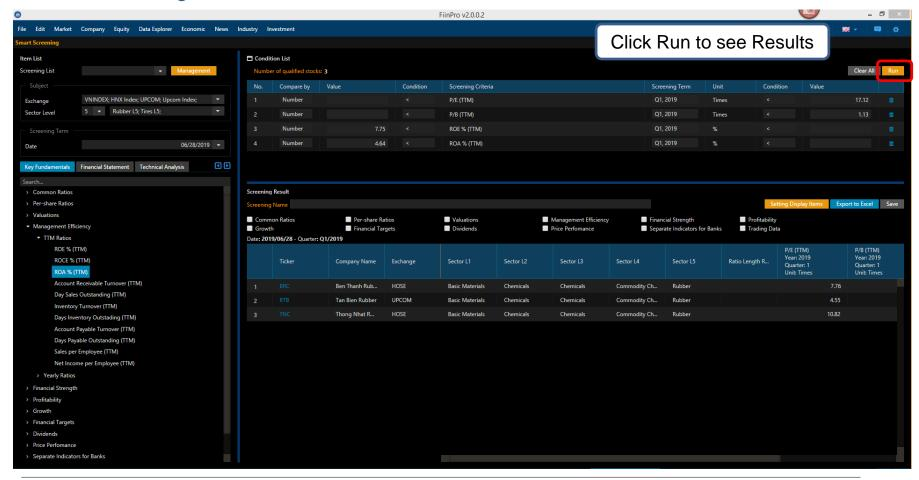
* Industry average: from Company >> Compare with Sector





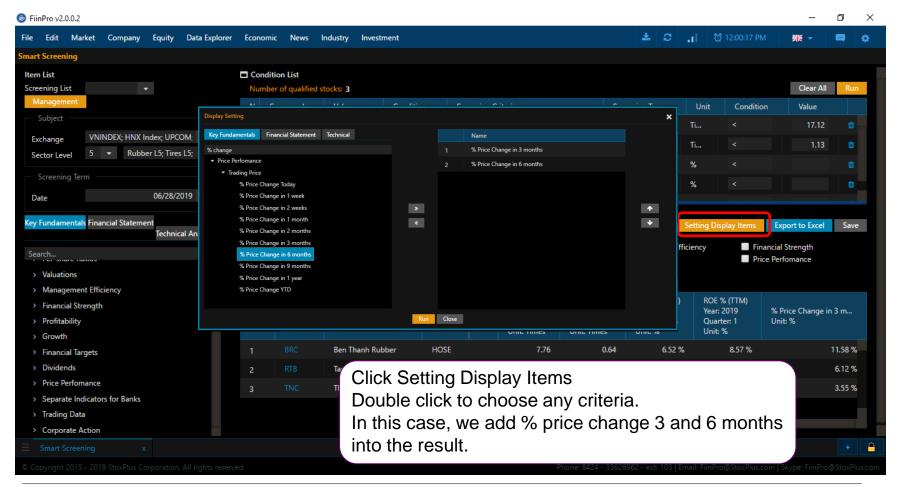
Step 5: Screening results

3 stocks meeting the conditions: BRC, RTB and TNC





Step 6: Setting more Display items





Step 7: Export to Excel

Ticker	Ticker	Name	Sector	P/E (TTM) Year: 2019 Quater: 1 Unit: Lần	P/B (TTM) Year: 2019 Quater: 1 Unit: Lần	ROE % (TTM) Year: 2019 Quater: 1 Unit: %	ROA % (TTM) Year: 2019 Quater: 1 Unit: %	% Price change 3 months Unit: %	% Price change 6 months Unit: %
TNC	Thong Nhat Rubber	HOSE	Rubber L5	10.13	0.86	8.53%	7.97%	3.55%	32.88%
BRC	Ben Thanh Rubber	HOSE	Rubber L5	7.76	0.64	8.57%	6.52%	11.58%	27.99%
RTB	Tan Bien Rubber	UPCOM	Rubber L5	4.55	0.72	10.69%	7.15%	6.12%	4.00%

Source: FiinPro Platform

With support from FiinPro Platform, the whole process takes only 5 minutes. This is an illustration and demo of using FiinPro to support users to develop investment and trading ideas effectively and timely.

Happy Investing!

Contact:



Customer Care Department

Ha Noi:

Tel: +84 (24) 35626962 (ext.: 103)

Ho Chi Minh City

Tel: +84 (28) 3933 3585 (ext. 203)

Email: FiinPro@Fiingroup.vn or

CS.support@Fiingroup.vn

Head Office

5th Floor, Anh Minh Building 36 Hoang Cau Street Hanoi, Vietnam + 84 (24) 3562 6962

Ho Chi Minh City Branch 3rd Floor, Profomilk Plaza Bldg 51-53 Vo Van Tan, District 3 Ho Chi Minh City, Vietnam + 84 (28) 3933 3586